



Dr. Randy Wroble
Dr. Jess DeMaria
Jim Vreeland

2017-18 Slide Show of Skin Conditions

© Copyright 2017





Photo gallery of skin situations

- ~ Contagious
 - Staph ... MRSA, boils, etc.
 - Bacteria ... Impetigo
 - Fungal ... Tinea corporis
 - Viral ... Herpes, Shingles

When the situation is oozing, wet or moist it is contagious.

Under the scab is still moist and is still contagious.

MRSA ... Staph infection





MRSA ... Abscess





MRSA ... Bacteria





Staph ... Boil





Staph ... Abscessed Boil





Staph infection





Staph infection





Impetigo





Bacteria ... Impetigo



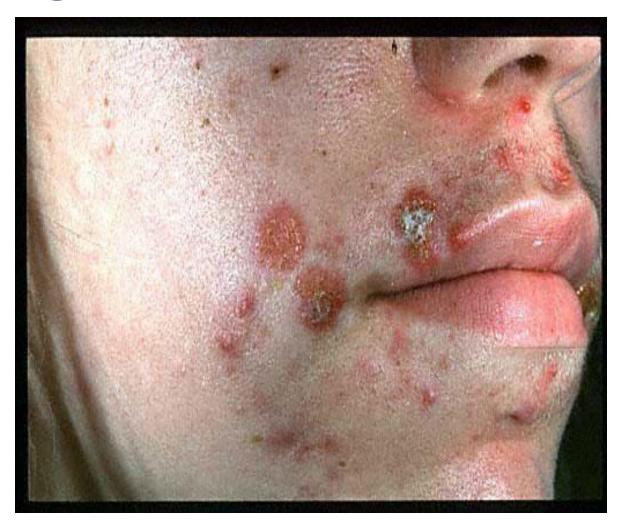


Bullous impetigo





Impetigo





Impetigo ... Pustule open





Impetigo





Impetigo





















Tinea ... Fungus ... Ringworm



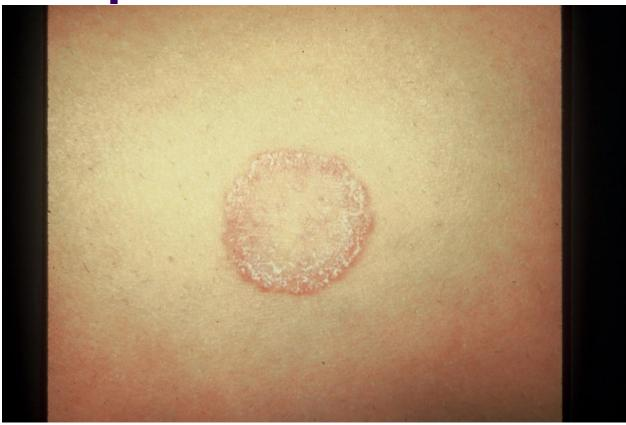


Tinea facei





Tinea corporis





Tinea Corporis ... Ringworm























RW can appear anywhere











Ringworm as it dries





Herpes ... Chickenpox





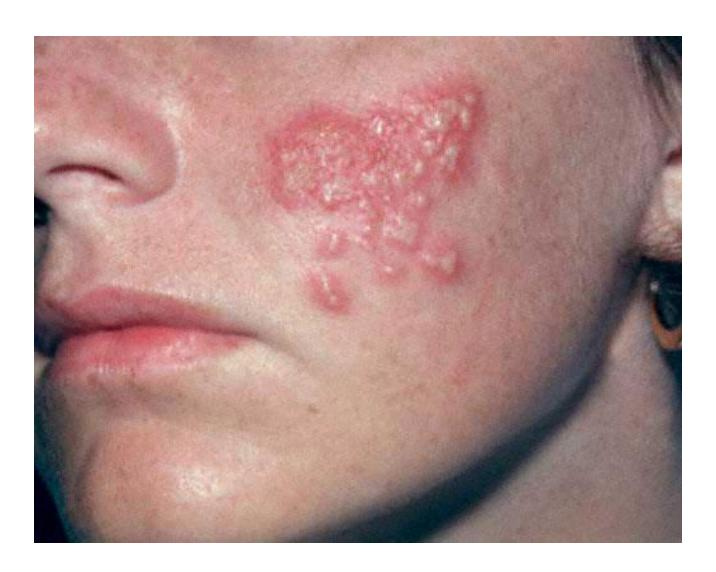
Look Close!... Herpes











Herpes simplex





Herpes simplex





Generalized herpes





Herpes simplex with eye involvement





Herpes: open, wet & contagious





Virus ... Herpes





Molluscum contagiosum





Pink Eye ... Conjunctivitis





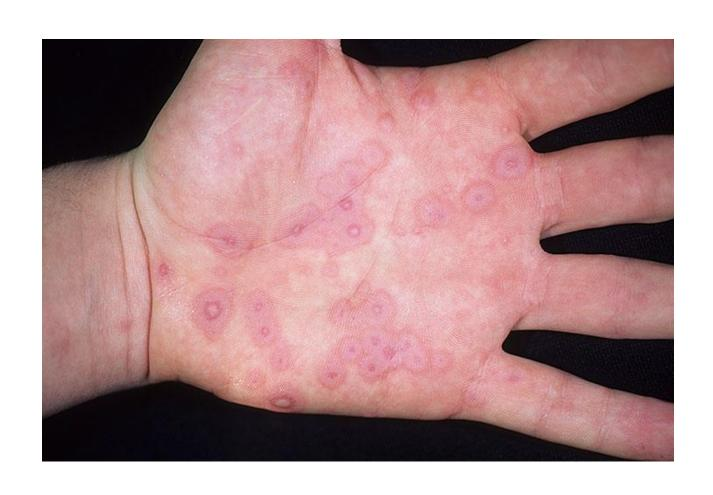






FD ... Measles ... Contagious





Fifth Disease





Skin Slides

Photo gallery of skin situations

- ~ Non-Contagious
 - Psoriasis
 - Eczema

Psoriasis ... non contagious



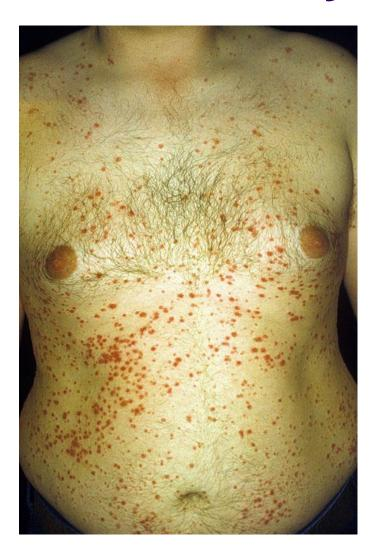


Psoriasis ... not moist or damp





Psoriasis over the body





Eczema ... non contagious





Eczema





What is our job as an official?



- WE are not Physicians!
- We should not diagnose
- We should be vigilant
- We should recognize it is suspicious

...... a SUSPICIOUS skin situation.

And THEN...



- Request a physician's note
 - On NFHS approved medical form
 - Read it ... no, really read it!
 - NO COPIES, or duplicates
 - Check dates, etc.
 - Be satisfied it is acceptable and the athlete may compete
- Is everyone safe on your watch?